# Nikon

# DIGITAL CAMERA 1D**5600**

## with WARRANTY

D5600 Model Name: N1538 Nikon User Support Visit the site below to register your camera and keep up-to-date with the latest product information. You will find answers to frequently asked questions (FAQs) and can contact us for technical assistance. http://www.europe-nikon.com/support

User's Manual (with Warranty) About the Reference Manual

For more information on using your Nikon camera, download a pdf copy of the camera Reference Manual from the website listed below http://downloadcenter.nikonimglib.com/

NIKON CORPORATION © 2016 Nikon Corporation

> Read this manual thoroughly before using the camera To ensure proper use of the camera, be sure to read "For Your Safety"

(overleaf) After reading this manual, keep it in a readily accessible place for future reference.

No reproduction in any form of this manual, in whole or in part (except for brief quotation in critical articles or reviews), may be made without written authorization from NIKON CORPORATION.



### Warranty Terms - Nikon Europe Service Warranty

Dear Nikon Custome

We thank you for your purchasing this Nikon product. Should your Nikon product require warranty service, please contact the dealer from whom it was purchased or a member of our authorized service network within the sales territory of Nikon Europe B.V. (e.g. Europe/Russia/others). See details under: http://www.europe-nikon.com/support

In order to avoid any unnecessary inconvenience, we advise you to read the user

manuals carefully before contacting the dealer or our authorized service network Your Nikon equipment is guaranteed against any manufacturing defects for one full year from the date of original purchase. If during this period of guarantee the product proves defective due to improper material or workmanship, our authorized service network within the sales territory of Nikon Europe B.V. will, without charge for labor and parts, repair the product in the terms and conditions set as below. Nikon reserves the right (at its sole discretion) to replace or repair the product.

- 1. This warranty is only provided upon presentation of the completed warranty card and original invoice or purchase receipt indicating the date of purchase, product type and dealer's name, together with the product. Nikon reserves the right to refuse free-of-charge warranty service if the above documents cannot be presented or if the information contained in it is incomplete or illegible.
- 2. This warranty will not cover
- necessary maintenance and repair or replacement of parts due to normal wear and tear.
- modifications to upgrade the product from its normal purpose as described in user manuals, without the prior written consent of Nikon.
- · transport costs and all risks of transport relating directly or indirectly to the warranty of the products.
- any damage resulting from modifications or adjustments which may be made to the product, without the prior written consent of Nikon, in order to comply with local or national technical standards in force in any other country than the ones for which the product was originally designed and/or manufactured.

3. The warranty will not be applicable in the case of:

- damage caused by misuse including but not limited to failure to use the product for its normal purpose or according to the user instructions on the proper use and maintenance, and to installation or use of the product inconsistent with the safety standards in force in the country where it is used.
- damage caused by accidents including but not limited to lightning, water, fire, misuse or neglect. · defacing, illegibility or removal of the model or serial number on the
- product. damage resulting from repairs or adjustments which have been conducted
- by unauthorized service organizations or persons • defects in any system into which the product is incorporated or with which it is used.
- 4. This service warranty does not affect the consumer's statutory rights under applicable national laws in force, nor the consumer's right against the dealer arising from their sales/purchase contract.
- Notice: An overview of all authorized Nikon Service Stations can be found online by following this Link (URL = http://www.europe-nikon.com/service/).

AMA16622 Printed in Europe En SB8L04(11)/6MB37111-04

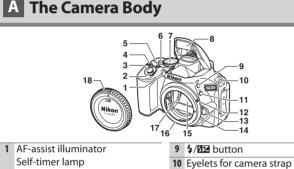
## Package Contents

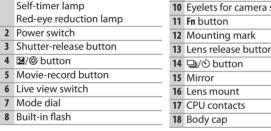
- D5600 camera DK-25 rubber eyecup
- (comes attached to camera)
- BF-1B body cap
- Li-ion battery (with terminal cover) □ MH-24 battery charger (plug adapter supplied in countries or regions where required; shape depends on country of sale)

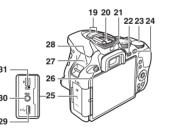
AN-DC3 strap

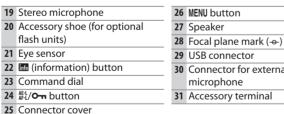
Warranty (see left)

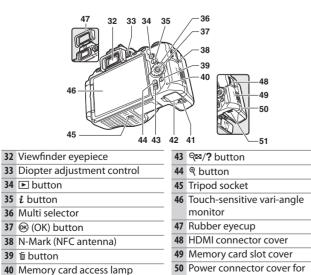
Purchasers of the lens kit option should confirm that the package also includes a lens. Memory cards are sold separately. Cameras purchased in Japan display menus and messages in English and Japanese only; other languages are not supported. We apologize for any inconvenience this may cause.





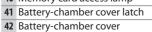


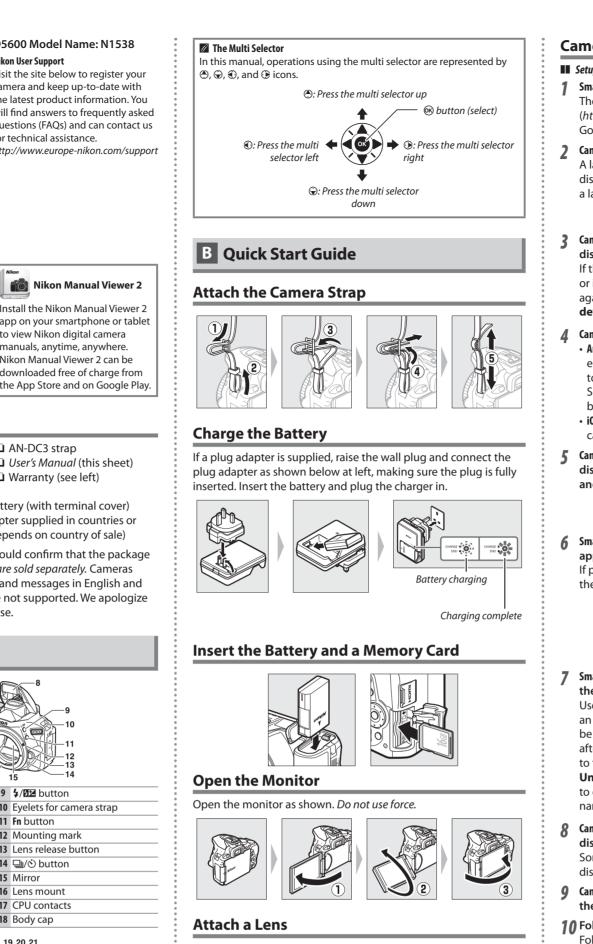


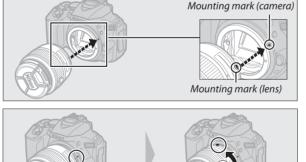



optional power connector

51 Battery latch









Lenses with Retractable Lens Barrel Button Before using the camera, unlock and extend the lens. Keeping the retractable lens barrel button pressed (1), rotate the zoom ring as shown (2).



Pictures can not be taken when the lens is retracted; if an error message is displayed as a result of the camera having been turned on with the lens retracted, rotate the zoom ring until the message is no longer displayed.

### Removing Lenses

To remove the lens, turn the camera off and press and hold the lens-release button on the front of the camera while rotating the lens in the direction opposite that shown above.







- - Google Play<sup>™</sup>.


  - Camera/smart device: Start pairing.
  - camera ® button to ready the camera for pairing.

- name again
- the smart device.
- Turn the camera on.

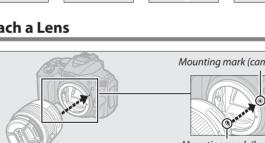
## **Focus the Viewfinder**

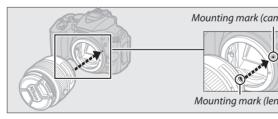
	(
	View
С	"Po

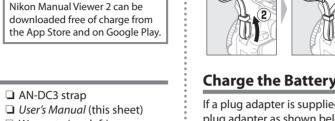
Rotate the mode dial to 📅 or 🟵.











#### Setup from a Smartphone or Tablet

Smart device: Download and install the SnapBridge app. The app is available free from the Nikon website (http://snapbridge.nikon.com), the Apple App Store<sup>®</sup>, and

Camera: Turn the camera on. A language-selection dialog will be displayed; press (\*) and (\*) to highlight a language and press ® to select.

#### **3** Camera: When the dialog at right is displayed, press ®.

If the dialog at right is not displayed or if you wish to configure the camera again, highlight **Connect to smart** 

## device in the setup menu and press .

 Android devices with NFC support: After checking that NFC is enabled on the smart device, touch the camera N (N-Mark) to the NFC antenna on the smart device to launch the

SnapBridge app, and then follow the on-screen instructions before proceeding to Step 8. • iOS devices and Android devices without NFC support: Press the

Camera: Confirm that the camera displays the message shown at right and ready the smart device.



Smart device: Tap the camera name in the "Pair with camera" dialog. Users who are pairing a camera with an iOS device for the first time will first be presented with pairing instructions; after reading the instructions, scroll to the bottom of the display and tap **Understood**. If you are then prompted to choose an accessory, tap the camera

8 Camera/smart device: Confirm that the camera and smart device display the same six-digit number. Some versions of iOS may not display a number; if no number

displayed, proceed to Step 9. **9** Camera/smart device: Press **(B)** on the camera and tap **PAIR** on

**10** Follow the on-screen instructions. Follow the instructions displayed by the camera and smart

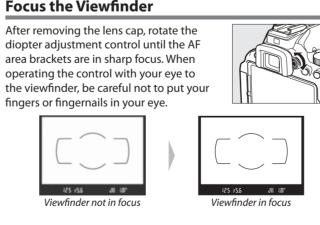
device to complete the setup process.

## Setup from the Camera Menus

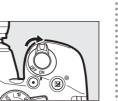
A language-selection dialog will be displayed; press and to highlight a language and press is to select

**2** Press MENU and set the camera clock. After setting time zone, date format, and daylight saving time options, use the multi selector and 🛞 button to set the camera clock





## 'Point-and-Shoot" Modes (</mark> and 🕄)



o skip this screen and set SnapBridge ater from the SETUP MENU, press

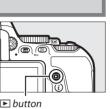
# **2** Frame the photograph.

**3** Press the shutter-release button halfway to focus.

Smoothly press the shutter-release button the rest of the way down to take the photograph.

## **D** Viewing Photographs

Pressing D displays a picture in the monito



<u>S</u>

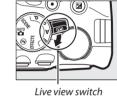
## **E** Deleting Unwanted Photographs

Note that photographs can not be recovered

- once deleted. Press the faibutton. A confirmation dialog will be displayed; press the fir button
- again to delete the image and return to playback. To exit without deleting the picture, press 돈.

## **F** Recording Movies

Rotate the live view switch. The view through the lens will be displayed in the monitor.



面 button

**2** Press the shutter-release button halfway to focus.

Press the movie-record button to start recording.



A recording indicator and the time available are displayed in the monitor.

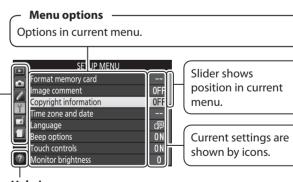


Press the movie-record button again to end recording.

5 Rotate the live view switch to exit live view.

## **G** Camera Menus

Most shooting, playback, and setup options can be accessed from the camera menus. To view the menus, press the MENU button.



Help icon

If the help icon is displayed, you can press the 🕾 (?) button to view help for the currently selected item.

_	Та	bs
Cl	ho	ose from the following menus:
	►	Playback
	â	Shooting
ć		Custom Settings
4	Y	Setup
C	1	Retouch
1		Recent Settings / 🗒 My Menu
_		

## **Caring for the Camera**

- Storage When the camera will not be used for an extended period, turn the camera off and remove the battery. Do not store in locations that:
- are poorly ventilated or subject to humidities of over 60%
- are next to equipment that produces strong electromagnetic fields, such as televisions or radios
- are exposed to temperatures above 50 °C (122 °F) or below –10 °C (14 °F)

## **Cleaning**

**Camera Body** 

Use a blower to remove dust and lint, then wipe gently with a soft, dry cloth. After using the camera at the beach or seaside, wipe off sand or salt with a cloth lightly dampened in distilled water and dry thoroughly. Important: Dust or other foreign matter inside the camera may cause damage not covered under warranty.

### Lens, Mirror, and Viewfinder

These glass elements are easily damaged. Remove dust and lint with a blower. If using an aerosol blower, keep the can vertical to prevent the discharge of liquid. To remove fingerprints and other stains, apply a small amount of lens cleaner to a soft cloth and clean with care. Monitor

Remove dust and lint with a blower. When removing fingerprints and other stains, wipe the surface lightly with a soft cloth or chamois leather. Do not apply pressure, as this could result in damage or malfunction. \* Do not use alcohol, thinner, or other volatile chemicals.

## Troubleshooting

#### Battery/Display

The camera is on but does not respond: Wait for recording to end. If the problem persists, turn the camera off. If the camera does not turn off, remove and reinsert the battery or, if you are using an AC adapter, disconnect and reconnect the AC adapter. Note that although any data currently being recorded will be lost, data that have already been recorded will not be affected by removing or disconnecting the power source.

Viewfinder is dark: Insert a fully-charged battery. **Displays turn off without warning**: Choose longer delays for Custom Setting c2 (Auto off timers)

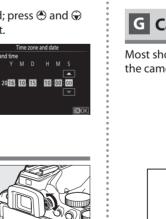
Viewfinder display is unresponsive and dim: The response times and brightness of this display vary with temperature.

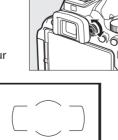
Fine lines are visible around active focus point or display turns red when focus point is highlighted: These phenomena are normal for this type of viewfinder and do not indicate a malfunction.


#### **Shooting** (All Modes)

Camera takes time to turn on: Delete files or folders.

	Specifications
Nikon D5600 Digit	al Camera
Туре	
Туре	Single-lens reflex digital camera
Lens mount	Nikon F mount (with AF contacts)
Effective angle of view	Nikon DX format; focal length equivalent to approx. 1.5 $\times$ that of lenses with FX format angle of view
Effective pixels	
Effective pixels	24.2 million
Image sensor	
Image sensor	23.5 × 15.6 mm CMOS sensor
Total pixels	24.78 million
Dust-reduction System	Image sensor cleaning, Image Dust Off reference data (Capture NX-D software required)
Storage	
Image size (pixels)	• 6000 × 4000 (Large) • 4496 × 3000 (Medium) • 2992 × 2000 (Small)
File format	<ul> <li>NEF (RAW): 12- or 14 bit, compressed</li> <li>JPEG: JPEG-Baseline compliant with fine (approx. 1 : 4), normal (approx. 1 : 8), or basic (approx. 1 : 16) compression</li> <li>NEF (RAW)+JPEG: Single photograph recorded in both NEF (RAW) and JPEG formats</li> </ul>
Picture Control System	Standard, Neutral, Vivid, Monochrome, Portrait, Landscape, Flat; selected Picture Control can be modified; storage for custom Picture Controls
Media	SD (Secure Digital) and UHS-I compliant SDHC and SDXC memory cards
File system	DCF 2.0, Exif 2.3, PictBridge
Viewfinder	
Viewfinder	Eye-level pentamirror single-lens reflex viewfinder
Frame coverage	Approx. 95% horizontal and 95% vertical
Magnification	Approx. 0.82× (50 mm f/1.4 lens at infinity, –1.0 m <sup>-1</sup> )
Eyepoint	17 mm (-1.0 m <sup>-1</sup> ; from center surface of viewfinder eyepiece lens)
Diopter adjustment	-1.7-+0.5 m <sup>-1</sup>
Focusing screen	Type B BriteView Clear Matte Mark VII screen
Reflex mirror	Quick return
Lens aperture	Instant return, electronically controlled
Lens	
Autofocus support	Autofocus is available with AF-S, AF-P, and AF-I lenses.
Shutter	
Туре	Electronically-controlled vertical-travel focal-plane shutter
Speed	1/4000-30 s in steps of 1/3 or 1/2 EV; Bulb; Time
Flash sync speed	$X=1\!/_{200}$ s; synchronizes with shutter at $1\!/_{200}$ s or slower









Release	
Release mode	⑤ (single frame), 肇L (continuous L), 肇H (continuous H), ⓓ (quiet shutter release), ⓒ (self-timer); interval timer photography supported
Frame advance rate	• 딜L: Up to 3 fps • 딜H: Up to 5 fps (JPEG and 12-bit NEF/RAW) or 4 fps (14-bit NEF/RAW)
	Note: Frame rates assume continuous-servo AF, manual or shutter-priority auto exposure, a shutter speed of $\frac{1}{250}$ s or faster, <b>Release</b> selected for Custom Setting a1 ( <b>AF-C priority selection</b> ), and other settings at default values.
Self-timer	2 s, 5 s, 10 s, 20 s; 1–9 exposures
Exposure	
Metering mode Metering method	<ul> <li>TTL exposure metering using 2016-pixel RGB sensor</li> <li>Matrix metering: 3D color matrix metering II (type G, E, and D lenses); color matrix metering II (other CPU lenses)</li> <li>Center-weighted metering: Weight of 75% given to 8-mm circle in center of frame</li> <li>Spot metering: Meters 3.5-mm circle (about 2.5% of</li> </ul>
Range (ISO 100, f/1.4	frame) centered on selected focus point  Matrix or center-weighted metering: 0–20 EV
lens, 20 °C/68 °F)	• Spot metering: 2–20 EV
Exposure meter coupling	CPU
Mode	Auto modes (🖀 auto; 🏵 auto, flash off); programmed auto
	with flexible program (P); shutter-priority auto (S); aperture- priority auto (A); manual (M); scene modes (Ź portrait; alandscape; & child; ☆ sports; & close up; A night portrait; A night landscape; & party/indoor; B beach/ snow; # sunset; # dusk/dawn; # pet portrait; & candlelight; 9 blossom; @ autumn colors; 11 food); special effects modes (M night vision; VI super vivid; NP pop; D photo illustration; R toy camera effect; @ miniature effect; # selective color;
	🛋 silhouette; 🖩 high key; 🜆 low key)
Exposure compensation	Can be adjusted by $-5-+5$ EV in increments of $\frac{1}{3}$ or $\frac{1}{2}$ EV in P, S, A, M, SCENE, and $\boxed{2}$ modes
Exposure lock	Luminosity locked at detected value with 婚 ( <b>O-n</b> ) button
ISO sensitivity (Recommended	ISO 100-25600 in steps of 1/3 EV. Auto ISO sensitivity control available
Exposure Index) Active D-Lighting	酤A Auto, 酤H' Extra high, 酤H High, 酤N Normal, 酤L Low,
	OFF Off
Focus Autofocus	Nikon Multi-CAM 4800DX autofocus sensor module with TTL phase detection, 39 focus points (including 9 cross- type sensors), and AF-assist illuminator (range approx. 0.5–3 m/1 ft 8 in.–9 ft 10 in.)
Detection range	-1-+19 EV (ISO 100, 20 °C/68 °F)
Lens servo	<ul> <li>Autofocus (AF): Single-servo AF (AF-S); continuous-servo AF (AF-C); auto AF-S/AF-C selection (AF-A); predictive focus tracking activated automatically according to subject status</li> <li>Manual focus (MF): Electronic rangefinder can be used</li> </ul>
Focus point AF-area mode	Can be selected from 39 or 11 focus points Single-point AF, 9-, 21-, or 39- point dynamic-area AF,
	3D-tracking, auto-area AF
Focus lock	Focus can be locked by pressing shutter-release button halfway (single-servo AF) or by pressing 鼪 ( <b>O-n</b> ) button
Flash	
Built-in flash	智, 乏, 臺, 乙, 酉, 溪, 嚼, VI, 仰, 歐, 祭 : Auto flash with auto pop-up
Guide Number	P, S, A, M, 11: Manual pop-up with button release Approx. 12/39, 12/39 with manual flash (m/ft, ISO 100, 20 °C/68 °F)
Flash control	TTL: i-TTL flash control using 2016-pixel RGB sensor is available with built-in flash; i-TTL balanced fill-flash for digital SLR is used with matrix and center-weighted metering, standard i-TTL flash for digital SLR with spot
Flash mode	metering Auto, auto with red-eye reduction, auto slow sync, auto slow sync with red-eye reduction, fill-flash, red-eye
Flash compensation	reduction, slow sync, slow sync with red-eye reduction, rear-curtain with slow sync, rear-curtain sync, off Can be adjusted by -3-+1 EV in increments of 1/3 or 1/2 EV
Flash-ready indicator	in P, S, A, M, and SCENE modes Lights when built-in flash or optional flash unit is fully
Accessory shoe	charged; blinks after flash is fired at full output ISO 518 hot-shoe with sync and data contacts and safety
Nikon Creative Lighting	lock Nikon CLS supported
System (CLS)	
Sync terminal White balance	AS-15 sync terminal adapter (available separately)
White balance	Auto, incandescent, fluorescent (7 types), direct sunlight, flash, cloudy, shade, preset manual, all except preset manual with fine-tuning.
Bracketing	
Bracketing types	Exposure, white balance, and ADL
Live view Lens servo	<ul> <li>Autofocus (AF): Single-servo AF (AF-S); full-time-servo AF (AF-F)</li> <li>Manual focus (MF)</li> </ul>
AF-area mode	Face-priority AF, wide-area AF, normal-area AF, subject- tracking AF
Autofocus	Contrast-detect AF anywhere in frame (camera selects focus point automatically when face-priority AF or
Automatic scene	subject-tracking AF is selected) Available in 🛱 and 3 modes
selection	
Movie Metering	TTL exposure metering using main image sensor
Metering method	Matrix
Frame size (pixels) and frame rate	<ul> <li>1920 × 1080; 60p (progressive), 50p, 30p, 25p, 24p</li> <li>1280 × 720; 60p, 50p</li> <li>Actual frame rates for 60p, 50p, 30p, 25p, and 24p are</li> <li>59.94, 50, 29.97, 25, and 23.976 fps respectively; options</li> <li>support both ★ high and normal image quality</li> </ul>
File format	MOV
Video compression Audio recording format	H.264/MPEG-4 Advanced Video Coding Linear PCM
Audio recording device	Built-in or external stereo microphone; sensitivity adjustable
ISO sensitivity Other options	ISO 100–25600 Time-lapse movies

Monitor	
Monitor	8.1 cm/3.2-in. (3 : 2), approx. 1037k-dot (720 × 480 ×
	3 = 1,036,800  dots, TFT vari-angle LCD touch screen
	with 170° viewing angle, approx. 100% frame coverage,
	brightness adjustment, and eye-sensor controlled on/of
Playback	
Playback	Full-frame and thumbnail (4, 12, or 80 images or calendar)
	playback with playback zoom, playback zoom cropping,
	playback face zoom, movie playback, photo and/or
	movie slide shows, histogram display, highlights, photo information, location data display, auto image rotation,
	picture rating, and image comment (up to 36 characters)
Interface	p
USB	Hi Speed LISP with Micro LISP connectory connection to
030	Hi-Speed USB with Micro-USB connector; connection to built-in USB port is recommended
HDMI output	Type C HDMI connector
Accessory terminal	Wireless remote controllers: WR-1, WR-R10 (available
,	separately)
	Remote cords: MC-DC2 (available separately)
	• GPS units: GP-1/GP-1A (available separately)
Audio input	Stereo mini-pin jack (3.5 mm diameter); supports optional ME-1 stereo microphones
	optional ME-1 stereo microphones
Wireless/Bluetooth	
Wireless	<ul> <li>Standards: IEEE 802.11b, IEEE 802.11g</li> <li>Operating frequency: 2412–2462 MHz (channels 1–11)</li> </ul>
	Maximum output power: 6.6 dBm (EIRP)
	Authentication: Open system, WPA2-PSK
Bluetooth	• Communication protocols: Bluetooth Specification Version 4.
	Operating frequency
	Bluetooth: 2402–2480 MHz
	Bluetooth Low Energy: 2402–2480 MHz  • Maximum output power (EIRP)
	• Maximum output power (EIKP) Bluetooth: 4.6 dBm
	Bluetooth Low Energy: 4.6 dBm
Range (line of sight)	Approximately 10 m (32 ft) without interference; range
	may vary with signal strength and presence or absence
	of obstacles
NFC	
Operation	NFC Forum Type 3 Tag
Operating frequency	13.56 MHz
Supported languages	
Supported languages	Arabic, Bengali, Bulgarian, Chinese (Simplified and
	Traditional), Czech, Danish, Dutch, English, Finnish,
	French, German, Greek, Hindi, Hungarian, Indonesian, Italian, Japanese, Korean, Marathi, Norwegian, Persian,
	Polish, Portuguese (Portugal and Brazil), Romanian,
	Russian, Serbian, Spanish, Swedish, Tamil, Telugu, Thai,
	Turkish, Ukrainian, Vietnamese
Power source	
Battery	One EN-EL14a rechargeable Li-ion battery
AC adapter	EH-5b/EH-5c AC adapter; requires EP-5A power
	connector (available separately)
Tripod socket	
Tripod socket	1/4 in. (ISO 1222)
Dimensions/weight	
Dimensions ( $W \times H \times D$ )	Approx. 124 × 97 × 70 mm (4.9 × 3.9 × 2.8 in.)
Weight	Approx. 465 g (1 lb 0.4 oz) with battery and memory car
	but without body cap; approx. 415 g/14.7 oz (camera
	body only)
Operating environment	
Temperature	0 °C-40 °C (+32 °F-104 °F)
Humidity	85% or less (no condensation)
MH-24 Battery Cha	araer
ated input	AC 100–240 V, 50/60 Hz, 0.2 A maximum
	DC 8.4 V/0.9 A
lated output	
upported batteries	Nikon EN-EL14a rechargeable Li-ion batteries
	Approx. 1 hour and 50 minutes at an ambient
and going time	Approx. 1 hour and 50 minutes at an ambient temperature of 25 °C (77 °F) when no charge remains
perating temperature	temperature of 25 °C (77 °F) when no charge remains
perating temperature	temperature of 25 °C (77 °F) when no charge remains 0 °C-40 °C (+32 °F-104 °F)
perating temperature Dimensions (W × H × D)	temperature of 25 °C (77 °F) when no charge remains 0 °C-40 °C (+32 °F-104 °F) Approx. 70 $\times$ 26 $\times$ 97 mm (2.8 $\times$ 1.0 $\times$ 3.8 in.), excluding
Pperating temperature limensions (W × H × D) Veight he symbols on this p	temperature of 25 °C (77 °F) when no charge remains 0 °C-40 °C (+32 °F-104 °F) Approx. 70 $\times$ 26 $\times$ 97 mm (2.8 $\times$ 1.0 $\times$ 3.8 in.), excluding plug adapter Approx. 96 g (3.4 oz), excluding plug adapter product represent the following:
Perating temperature Nimensions (W × H × D) Veight he symbols on this p ∽AC, ===DC, □Class	temperature of 25 °C (77 °F) when no charge remains 0 °C-40 °C (+32 °F-104 °F) Approx. 70 $\times$ 26 $\times$ 97 mm (2.8 $\times$ 1.0 $\times$ 3.8 in.), excluding plug adapter Approx. 96 g (3.4 oz), excluding plug adapter
Perating temperature Nimensions (W × H × D) Veight he symbols on this p ∽AC, ===DC, □Class	temperature of 25 °C (77 °F) when no charge remains 0 °C-40 °C (+32 °F-104 °F) Approx. 70 $\times$ 26 $\times$ 97 mm (2.8 $\times$ 1.0 $\times$ 3.8 in.), excluding plug adapter Approx. 96 g (3.4 oz), excluding plug adapter product represent the following:
Operating temperature         Vimensions (W × H × D)         Veight         he symbols on this p         ~AC, ===DC, □Class         usuated.)	temperature of 25 °C (77 °F) when no charge remains 0 °C-40 °C (+32 °F-104 °F) Approx. 70 × 26 × 97 mm (2.8 × 1.0 × 3.8 in.), excluding plug adapter Approx. 96 g (3.4 oz), excluding plug adapter product represent the following: Il equipment (The construction of the product is double-
Operating temperature         Vimensions (W × H × D)         Veight         he symbols on this p         ~AC,DC, □Class         nsulated.)         Isulated.)	temperature of 25 °C (77 °F) when no charge remains 0 °C-40 °C (+32 °F-104 °F) Approx. 70 × 26 × 97 mm (2.8 × 1.0 × 3.8 in.), excluding plug adapter Approx. 96 g (3.4 oz), excluding plug adapter product represent the following: Il equipment (The construction of the product is double- eable Li-ion Battery
Operating temperature         Vimensions (W × H × D)         Veight         he symbols on this p         ~AC,DC, □Class         nsulated.)         ■ EN-EL14a Recharg         ype	temperature of 25 °C (77 °F) when no charge remains 0 °C-40 °C (+32 °F-104 °F) Approx. 70 × 26 × 97 mm (2.8 × 1.0 × 3.8 in.), excluding plug adapter Approx. 96 g (3.4 oz), excluding plug adapter product represent the following: Il equipment (The construction of the product is double-
Operating temperature         Vimensions (W × H × D)         Veight         he symbols on this p         ~AC,DC, □Class         nsulated.)         ■ EN-EL14a Recharg         ype         lated capacity	temperature of 25 °C (77 °F) when no charge remains 0 °C-40 °C (+32 °F-104 °F) Approx. 70 $\times$ 26 $\times$ 97 mm (2.8 $\times$ 1.0 $\times$ 3.8 in.), excluding plug adapter Approx. 96 g (3.4 oz), excluding plug adapter oroduct represent the following: Il equipment (The construction of the product is double- eable Li-ion Battery Rechargeable lithium-ion battery
Operating temperature         Dimensions (W × H × D)         Veight         he symbols on this p         ~AC,DC, □Class         nsulated.)         ■ EN-EL14a Recharg         ype         lated capacity         Operating temperature	temperature of 25 °C (77 °F) when no charge remains 0 °C-40 °C (+32 °F-104 °F) Approx. 70 $\times$ 26 $\times$ 97 mm (2.8 $\times$ 1.0 $\times$ 3.8 in.), excluding plug adapter Approx. 96 g (3.4 oz), excluding plug adapter oroduct represent the following: Il equipment (The construction of the product is double- eable Li-ion Battery Rechargeable lithium-ion battery 7.2 V/1230 mAh 0°C-40 °C (+32 °F-104 °F)
Operating temperature         Dimensions (W × H × D)         Veight         he symbols on this p         ~AC,DC, □Class         nsulated.) <b>I</b> EN-EL14a Recharg         Ype         Lated capacity         Operating temperature         Dimensions (W × H × D)	temperature of 25 °C (77 °F) when no charge remains 0 °C-40 °C (+32 °F-104 °F) Approx. 70 $\times$ 26 $\times$ 97 mm (2.8 $\times$ 1.0 $\times$ 3.8 in.), excluding plug adapter Approx. 96 g (3.4 oz), excluding plug adapter oroduct represent the following: Il equipment (The construction of the product is double- <b>eable Li-ion Battery</b> Rechargeable lithium-ion battery 7.2 V/1230 mAh 0°C-40 °C (+32 °F-104 °F)
Operating temperature         Vimensions (W × H × D)         Veight         he symbols on this p         ~AC, ==-DC, □Class         issulated.)         ■ EN-EL14a Recharg         ype         Lated capacity         Uperating temperature         Vimensions (W × H × D)         Veight	temperature of 25 °C (77 °F) when no charge remains 0 °C-40 °C (+32 °F-104 °F) Approx. 70 × 26 × 97 mm (2.8 × 1.0 × 3.8 in.), excluding plug adapter Approx. 96 g (3.4 oz), excluding plug adapter product represent the following: Il equipment (The construction of the product is double- eable Li-ion Battery Rechargeable lithium-ion battery 7.2 V/1230 mAh 0°C-40 °C (+32 °F-104 °F) Approx. 38 × 53 × 14 mm (1.5 × 2.1 × 0.6 in.)
Operating temperature         Vimensions (W × H × D)         Veight         he symbols on this p         ~AC, ==-DC, □Class         issulated.) <b>I</b> EN-EL14a Recharg         ype         lated capacity         /perating temperature         imensions (W × H × D)         Veight	temperature of 25 °C (77 °F) when no charge remains 0 °C-40 °C (+32 °F-104 °F) Approx. 70 × 26 × 97 mm (2.8 × 1.0 × 3.8 in.), excluding plug adapter Approx. 96 g (3.4 oz), excluding plug adapter product represent the following: Il equipment (The construction of the product is double- <b>eable Li-ion Battery</b> Rechargeable lithium-ion battery 7.2 V/1230 mAh 0°C-40 °C (+32 °F-104 °F) Approx. 38 × 53 × 14 mm (1.5 × 2.1 × 0.6 in.) Approx. 49 g (1.7 oz), excluding terminal cover batteries in accord with local regulations, being sure to
Uperating temperature         Umensions (W × H × D)         Veight         he symbols on this p         ~AC,DC, □Class         issulated.) <b>I</b> EN-EL14a Recharg         ype         lated capacity         uperating temperature         vimensions (W × H × D)         Veight         ecycle rechargeable         rst insulate the term	temperature of 25 °C (77 °F) when no charge remains 0 °C-40 °C (+32 °F-104 °F) Approx. 70 × 26 × 97 mm (2.8 × 1.0 × 3.8 in.), excluding plug adapter Approx. 96 g (3.4 oz), excluding plug adapter product represent the following: Il equipment (The construction of the product is double- <b>eable Li-ion Battery</b> Rechargeable lithium-ion battery 7.2 V/1230 mAh 0°C-40 °C (+32 °F-104 °F) Approx. 38 × 53 × 14 mm (1.5 × 2.1 × 0.6 in.) Approx. 49 g (1.7 oz), excluding terminal cover batteries in accord with local regulations, being sure to
Operating temperature         Dimensions (W × H × D)         Veight         he symbols on this p         ~AC, -=-DC, □Class         issulated.)         ■ EN-EL14a Recharg         ype         lated capacity         Deprating temperature         bimensions (W × H × D)         Veight         ecycle rechargeable         rst insulate the term         I Battery Life	temperature of 25 °C (77 °F) when no charge remains 0 °C-40 °C (+32 °F-104 °F) Approx. 70 × 26 × 97 mm (2.8 × 1.0 × 3.8 in.), excluding plug adapter Approx. 96 g (3.4 oz), excluding plug adapter oroduct represent the following: II equipment (The construction of the product is double- <b>eable Li-ion Battery</b> Rechargeable lithium-ion battery 7.2 V/1230 mAh 0°C-40 °C (+32 °F-104 °F) Approx. 38 × 53 × 14 mm (1.5 × 2.1 × 0.6 in.) Approx. 49 g (1.7 oz), excluding terminal cover batteries in accord with local regulations, being sure to inals with tape.
Operating temperature         Dimensions (W × H × D)         Veight         the symbols on this p         ~AC, ==-DC, □Class         issulated.) <b>I</b> EN-EL14a Recharg         type         tated capacity         Deprating temperature         Dimensions (W × H × D)         Veight         ecycle rechargeable         rst insulate the term         IM Battery Life         The movie footage	temperature of 25 °C (77 °F) when no charge remains 0 °C-40 °C (+32 °F-104 °F) Approx. 70 × 26 × 97 mm (2.8 × 1.0 × 3.8 in.), excluding plug adapter Approx. 96 g (3.4 oz), excluding plug adapter product represent the following: Il equipment (The construction of the product is double- <b>eable Li-ion Battery</b> Rechargeable lithium-ion battery 7.2 V/1230 mAh 0°C-40 °C (+32 °F-104 °F) Approx. 38 × 53 × 14 mm (1.5 × 2.1 × 0.6 in.) Approx. 49 g (1.7 oz), excluding terminal cover batteries in accord with local regulations, being sure to
Operating temperature         Dimensions (W × H × D)         Veight         he symbols on this p         ~AC, ==-DC, □Class         issulated.) <b>I</b> EN-EL14a Recharg         ype         tated capacity         Deprating temperature         bimensions (W × H × D)         Veight         ecycle rechargeable         rst insulate the term         IM Battery Life         The movie footage         charged batteries	temperature of 25 °C (77 °F) when no charge remains 0 °C-40 °C (+32 °F-104 °F) Approx. 70 × 26 × 97 mm (2.8 × 1.0 × 3.8 in.), excluding plug adapter Approx. 96 g (3.4 oz), excluding plug adapter oroduct represent the following: II equipment (The construction of the product is double- <b>eable Li-ion Battery</b> Rechargeable lithium-ion battery 7.2 V/1230 mAh 0°C-40 °C (+32 °F-104 °F) Approx. 38 × 53 × 14 mm (1.5 × 2.1 × 0.6 in.) Approx. 49 g (1.7 oz), excluding terminal cover batteries in accord with local regulations, being sure to inals with tape.
Operating temperature         Dimensions (W × H × D)         Veight         he symbols on this p         ~AC, ==-DC, □Class         issulated.)         ■ EN-EL14a Recharg         Operating temperature         Dimensions (W × H × D)         Veight         Deprating temperature         Dimensions (W × H × D)         Veight         ecycle rechargeable         rst insulate the term         IM         Battery Life         The movie footage         charged batteries         the interval betwe         Sample figures for	temperature of 25 °C (77 °F) when no charge remains 0 °C-40 °C (+32 °F-104 °F) Approx. 70 × 26 × 97 mm (2.8 × 1.0 × 3.8 in.), excluding plug adapter Approx. 96 g (3.4 oz), excluding plug adapter oroduct represent the following: II equipment (The construction of the product is double- <b>eable Li-ion Battery</b> Rechargeable lithium-ion battery 7.2 V/1230 mAh 0°C-40 °C (+32 °F-104 °F) Approx. 38 × 53 × 14 mm (1.5 × 2.1 × 0.6 in.) Approx. 49 g (1.7 oz), excluding terminal cover batteries in accord with local regulations, being sure to inals with tape. e or number of shots that can be recorded with fully- varies with the condition of the battery, temperature, en shots, and the length of time menus are displayed. EN-EL14a (1230 mAh) batteries are given below.
Operating temperature         Dimensions (W × H × D)         Veight         he symbols on this p         ~AC, ==-DC, □Class         ssulated.)         ■ EN-EL14a Recharg         Operating temperature         Dimensions (W × H × D)         Veight         Deprating temperature         Dimensions (W × H × D)         Veight         If EN-EL14a Rechargeable         Cype         Cated capacity         Deprating temperature         Dimensions (W × H × D)         Veight         If Envert Life         The movie footage         charged batteries         the interval betwee         Sample figures for         • Photographs, single	temperature of 25 °C (77 °F) when no charge remains 0 °C-40 °C (+32 °F-104 °F) Approx. 70 × 26 × 97 mm (2.8 × 1.0 × 3.8 in.), excluding plug adapter Approx. 96 g (3.4 oz), excluding plug adapter oroduct represent the following: II equipment (The construction of the product is double- <b>eable Li-ion Battery</b> Rechargeable lithium-ion battery 7.2 V/1230 mAh 0°C-40 °C (+32 °F-104 °F) Approx. 38 × 53 × 14 mm (1.5 × 2.1 × 0.6 in.) Approx. 49 g (1.7 oz), excluding terminal cover batteries in accord with local regulations, being sure to inals with tape. e or number of shots that can be recorded with fully- varies with the condition of the battery, temperature, en shots, and the length of time menus are displayed.
Operating temperature         Dimensions (W × H × D)         Veight         he symbols on this p         ~AC, == DC, □Class         nsulated.)         ■ EN-EL14a Recharg         Ype         tated capacity         Operating temperature         Dimensions (W × H × D)         Veight         ecycle rechargeable         rst insulate the term         If Battery Life         The movie footage         charged batteries         the interval betwee         Sample figures for         • Photographs, single         970 shots	temperature of 25 °C (77 °F) when no charge remains 0 °C-40 °C (+32 °F-104 °F) Approx. 70 × 26 × 97 mm (2.8 × 1.0 × 3.8 in.), excluding plug adapter Approx. 96 g (3.4 oz), excluding plug adapter oroduct represent the following: II equipment (The construction of the product is double- eable Li-ion Battery Rechargeable lithium-ion battery 7.2 V/1230 mAh 0°C-40 °C (+32 °F-104 °F) Approx. 38 × 53 × 14 mm (1.5 × 2.1 × 0.6 in.) Approx. 49 g (1.7 oz), excluding terminal cover batteries in accord with local regulations, being sure to inals with tape. e or number of shots that can be recorded with fully- varies with the condition of the battery, temperature, en shots, and the length of time menus are displayed. EN-EL14a (1230 mAh) batteries are given below.
Operating temperature         Dimensions (W × H × D)         Veight         he symbols on this p         ~AC, == DC, □Class         nsulated.)         ■ EN-EL14a Recharg         Ype         tated capacity         Operating temperature         Dimensions (W × H × D)         Veight         ecycle rechargeable         rst insulate the term         If Battery Life         The movie footage         charged batteries         the interval betwee         Sample figures for         • Photographs, single         970 shots	temperature of 25 °C (77 °F) when no charge remains 0 °C-40 °C (+32 °F-104 °F) Approx. 70 × 26 × 97 mm (2.8 × 1.0 × 3.8 in.), excluding plug adapter Approx. 96 g (3.4 oz), excluding plug adapter oroduct represent the following: II equipment (The construction of the product is double- <b>eable Li-ion Battery</b> Rechargeable lithium-ion battery 7.2 V/1230 mAh 0°C-40 °C (+32 °F-104 °F) Approx. 38 × 53 × 14 mm (1.5 × 2.1 × 0.6 in.) Approx. 49 g (1.7 oz), excluding terminal cover batteries in accord with local regulations, being sure to inals with tape. e or number of shots that can be recorded with fully- varies with the condition of the battery, temperature, en shots, and the length of time menus are displayed. EN-EL14a (1230 mAh) batteries are given below.
Derating temperature Dimensions (W × H × D) Veight he symbols on this p ~AC,DC, □Class insulated.) <b>EN-EL14a Recharg</b> ype tated capacity Derating temperature Dimensions (W × H × D) Veight ecycle rechargeable rst insulate the term <b>Battery Life</b> The movie footage charged batteries of the interval betwe Sample figures for • Photographs, single 970 shots • Movies: Approxim	temperature of 25 °C (77 °F) when no charge remains 0 °C-40 °C (+32 °F-104 °F) Approx. 70 × 26 × 97 mm (2.8 × 1.0 × 3.8 in.), excluding plug adapter Approx. 96 g (3.4 oz), excluding plug adapter oroduct represent the following: II equipment (The construction of the product is double- eable Li-ion Battery Rechargeable lithium-ion battery 7.2 V/1230 mAh 0°C-40 °C (+32 °F-104 °F) Approx. 38 × 53 × 14 mm (1.5 × 2.1 × 0.6 in.) Approx. 49 g (1.7 oz), excluding terminal cover batteries in accord with local regulations, being sure to inals with tape. e or number of shots that can be recorded with fully- varies with the condition of the battery, temperature, en shots, and the length of time menus are displayed. EN-EL14a (1230 mAh) batteries are given below.
Operating temperature         Dimensions (W × H × D)         Veight         he symbols on this p         ~AC, == DC, □Class         insulated.) <b>I</b> EN-EL14a Recharg         Ype         tated capacity         Operating temperature         Dimensions (W × H × D)         Veight         ecycle rechargeable         rst insulate the term         II Battery Life         The movie footage         charged batteries         the interval betwee         Sample figures for         • Photographs, single         970 shots         • Movies: Approxim	temperature of 25 °C (77 °F) when no charge remains 0 °C-40 °C (+32 °F-104 °F) Approx. 70 × 26 × 97 mm (2.8 × 1.0 × 3.8 in.), excluding plug adapter Approx. 96 g (3.4 oz), excluding plug adapter product represent the following: II equipment (The construction of the product is double- <b>eable Li-ion Battery</b> Rechargeable lithium-ion battery 7.2 V/1230 mAh 0°C-40 °C (+32 °F-104 °F) Approx. 38 × 53 × 14 mm (1.5 × 2.1 × 0.6 in.) Approx. 49 g (1.7 oz), excluding terminal cover batteries in accord with local regulations, being sure to inals with tape. e or number of shots that can be recorded with fully- varies with the condition of the battery, temperature, en shots, and the length of time menus are displayed. EN-EL14a (1230 mAh) batteries are given below. <b>Frame release mode (CIPA standard)</b> : Approximately ately 70 minutes at 1080/60p
Operating temperature         Dimensions (W × H × D)         Veight         the symbols on this product of the symbols on the symbols of the sy	temperature of 25 °C (77 °F) when no charge remains 0 °C-40 °C (+32 °F-104 °F) Approx. 70 × 26 × 97 mm (2.8 × 1.0 × 3.8 in.), excluding plug adapter Approx. 96 g (3.4 oz), excluding plug adapter oroduct represent the following: II equipment (The construction of the product is double- <b>eable Li-ion Battery</b> Rechargeable lithium-ion battery 7.2 V/1230 mAh 0°C-40 °C (+32 °F-104 °F) Approx. 38 × 53 × 14 mm (1.5 × 2.1 × 0.6 in.) Approx. 49 g (1.7 oz), excluding terminal cover batteries in accord with local regulations, being sure to inals with tape. e or number of shots that can be recorded with fully- varies with the condition of the battery, temperature, en shots, and the length of time menus are displayed. EN-EL14a (1230 mAh) batteries are given below. <b>erframe release mode (CIPA standard)</b> : Approximately mately 70 minutes at 1080/60p <b>B-55mm f/3.5-5.66 VR</b> Type G AF-P DX lens with built-in CPU and F mount
Operating temperature         Dimensions (W × H × D)         Veight         he symbols on this p         ~AC, == DC, □Class         issulated.)         I EN-EL14a Recharg         ype         tated capacity         Operating temperature         Dimensions (W × H × D)         Veight         ecycle rechargeable         rst insulate the term         II Battery Life         The movie footage         charged batteries         the interval betwee         Sample figures for         • Photographs, single         970 shots         • Movies: Approxim         I AF-P DX NIKKOR 18         ype         ocal length	temperature of 25 °C (77 °F) when no charge remains 0 °C-40 °C (+32 °F-104 °F) Approx. 70 × 26 × 97 mm (2.8 × 1.0 × 3.8 in.), excluding plug adapter Approx. 96 g (3.4 oz), excluding plug adapter oroduct represent the following: II equipment (The construction of the product is double- <b>eable Li-ion Battery</b> Rechargeable lithium-ion battery 7.2 V/1230 mAh 0°C-40 °C (+32 °F-104 °F) Approx. 38 × 53 × 14 mm (1.5 × 2.1 × 0.6 in.) Approx. 49 g (1.7 oz), excluding terminal cover batteries in accord with local regulations, being sure to inals with tape. e or number of shots that can be recorded with fully- varies with the condition of the battery, temperature, en shots, and the length of time menus are displayed. EN-EL14a (1230 mAh) batteries are given below. • <b>Frame release mode (CIPA standard</b> ): Approximately mately 70 minutes at 1080/60p <b>8–55mm f/3.5–5.66 VR</b> Type G AF-P DX lens with built-in CPU and F mount 18–55 mm
Operating temperature         Dimensions (W × H × D)         Veight         he symbols on this p         AC, ==-DC, □Class         insulated.)         ■ EN-EL14a Recharg         ype         tated capacity         Deprating temperature         Dimensions (W × H × D)         Veight         ecycle rechargeable         rst insulate the term         Ø Battery Life         The movie footage         charged batteries the         the interval betwee         Sample figures for         • Movies: Approxim         # AF-P DX NIKKOR 18         Ype         ocal length         Aximum aperture	temperature of 25 °C (77 °F) when no charge remains 0 °C-40 °C (+32 °F-104 °F) Approx. 70 × 26 × 97 mm (2.8 × 1.0 × 3.8 in.), excluding plug adapter Approx. 96 g (3.4 oz), excluding plug adapter product represent the following: II equipment (The construction of the product is double- eable Li-ion Battery Rechargeable lithium-ion battery 7.2 V/1230 mAh 0°C-40 °C (+32 °F-104 °F) Approx. 38 × 53 × 14 mm (1.5 × 2.1 × 0.6 in.) Approx. 49 g (1.7 oz), excluding terminal cover batteries in accord with local regulations, being sure to inals with tape. e or number of shots that can be recorded with fully- varies with the condition of the battery, temperature, en shots, and the length of time menus are displayed. EN-EL14a (1230 mAh) batteries are given below. Frame release mode (CIPA standard): Approximately hately 70 minutes at 1080/60p 8-55mm f/3.5-5.66 VR Type G AF-P DX lens with built-in CPU and F mount 18-55 mm f/3.5-5.6
Operating temperature         Dimensions (W × H × D)         Veight         he symbols on this p         AC, ==-DC, □Class         insulated.)         ■ EN-EL14a Recharg         ype         tated capacity         Deprating temperature         Dimensions (W × H × D)         Veight         ecycle rechargeable         rst insulate the term         If Battery Life         The movie footage         charged batteries         the interval betwee         Sample figures for         • Photographs, single         970 shots         • Movies: Approxim         # AF-P DX NIKKOR 18         Ype         ocal length         Aaximum aperture         ens construction	temperature of 25 °C (77 °F) when no charge remains 0 °C-40 °C (+32 °F-104 °F) Approx. 70 × 26 × 97 mm (2.8 × 1.0 × 3.8 in.), excluding plug adapter Approx. 96 g (3.4 oz), excluding plug adapter product represent the following: II equipment (The construction of the product is double- eable Li-ion Battery Rechargeable lithium-ion battery 7.2 V/1230 mAh 0°C-40 °C (+32 °F-104 °F) Approx. 38 × 53 × 14 mm (1.5 × 2.1 × 0.6 in.) Approx. 49 g (1.7 oz), excluding terminal cover batteries in accord with local regulations, being sure to inals with tape. e or number of shots that can be recorded with fully- varies with the condition of the battery, temperature, en shots, and the length of time menus are displayed. EN-EL14a (1230 mAh) batteries are given below. Frame release mode (CIPA standard): Approximately hately 70 minutes at 1080/60p 8-55mm f/3.5-5.6 12 elements in 9 groups (2 aspherical lens elements)
Operating temperature         Dimensions (W × H × D)         Veight         he symbols on this p         AC, == DC, □Class         insulated.)         I EN-EL14a Recharg         ype         tated capacity         Deprating temperature         Dimensions (W × H × D)         Veight         ecycle rechargeable         rst insulate the term         I Battery Life         The movie footage         charged batteries         the interval betwee         Sample figures for         • Photographs, single         970 shots         • Movies: Approxim         I AF-P DX NIKKOR 18         ype         ocal length         Maximum aperture         ens construction         ingle of view	temperature of 25 °C (77 °F) when no charge remains 0 °C-40 °C (+32 °F-104 °F) Approx. 70 × 26 × 97 mm (2.8 × 1.0 × 3.8 in.), excluding plug adapter Approx. 96 g (3.4 oz), excluding plug adapter product represent the following: Il equipment (The construction of the product is double- <b>eable Li-ion Battery</b> Rechargeable lithium-ion battery 7.2 V/1230 mAh 0°C-40 °C (+32 °F-104 °F) Approx. 38 × 53 × 14 mm (1.5 × 2.1 × 0.6 in.) Approx. 49 g (1.7 oz), excluding terminal cover batteries in accord with local regulations, being sure to inals with tape. e or number of shots that can be recorded with fully- varies with the condition of the battery, temperature, en shots, and the length of time menus are displayed. EN-EL14a (1230 mAh) batteries are given below. <b>Frame release mode (CIPA standard)</b> : Approximately ately 70 minutes at 1080/60p <b>8-55mm f/3.5-5.6</b> 12 elements in 9 groups (2 aspherical lens elements) 76°-28° 50′
Operating temperature         Dimensions (W × H × D)         Veight         he symbols on this p         AC, == DC, □Class         insulated.)         ■ EN-EL14a Recharg         ype         tated capacity         Deprating temperature         Dimensions (W × H × D)         Veight         ecycle rechargeable         rst insulate the term         If Battery Life         The movie footage         charged batteries         the interval betwee         Sample figures for         • Photographs, single         970 shots         • Movies: Approxim         # AF-P DX NIKKOR 18         Ype         ocal length         Maximum aperture         ens construction         ingle of view         ocal length scale	temperature of 25 °C (77 °F) when no charge remains 0 °C-40 °C (+32 °F-104 °F) Approx. 70 × 26 × 97 mm (2.8 × 1.0 × 3.8 in.), excluding plug adapter Approx. 96 g (3.4 oz), excluding plug adapter oroduct represent the following: Il equipment (The construction of the product is double- eable Li-ion Battery Rechargeable lithium-ion battery 7.2 V/1230 mAh 0°C-40 °C (+32 °F-104 °F) Approx. 38 × 53 × 14 mm (1.5 × 2.1 × 0.6 in.) Approx. 49 g (1.7 oz), excluding terminal cover batteries in accord with local regulations, being sure to inals with tape. e or number of shots that can be recorded with fully- varies with the condition of the battery, temperature, en shots, and the length of time menus are displayed. EN-EL14a (1230 mAh) batteries are given below. -frame release mode (CIPA standard): Approximately ately 70 minutes at 1080/60p 8-55mm f/3.5-5.6 12 elements in 9 groups (2 aspherical lens elements) 76°-28° 50′ Graduated in millimeters (18, 24, 35, 45, 55)
Perating temperature         Veight         he symbols on this p         AC, === DC, □Class         isulated.) <b>EN-EL14a Recharg</b> ype         lated capacity         perating temperature         bimensions (W × H × D)         Veight         ecycle rechargeable         rst insulate the term <b>Ø Battery Life</b> The movie footage         charged batteries         the interval betwee         Sample figures for         • Photographs, single         970 shots         • Movies: Approxim <b>AF-P DX NIKKOR 18</b> ype         ocal length         faximum aperture         ens construction         ingle of view         ocal length scale         vistance information	temperature of 25 °C (77 °F) when no charge remains 0 °C-40 °C (+32 °F-104 °F) Approx. 70 × 26 × 97 mm (2.8 × 1.0 × 3.8 in.), excluding plug adapter Approx. 96 g (3.4 oz), excluding plug adapter oroduct represent the following: Il equipment (The construction of the product is double- <b>eable Li-ion Battery</b> Rechargeable lithium-ion battery 7.2 V/1230 mAh 0°C-40 °C (+32 °F-104 °F) Approx. 38 × 53 × 14 mm (1.5 × 2.1 × 0.6 in.) Approx. 49 g (1.7 oz), excluding terminal cover batteries in accord with local regulations, being sure to inals with tape. e or number of shots that can be recorded with fully- varies with the condition of the battery, temperature, en shots, and the length of time menus are displayed. EN-EL14a (1230 mAh) batteries are given below. <b>Frame release mode (CIPA standard)</b> : Approximately ately 70 minutes at 1080/60p <b>8-55mm f/3.5-5.6</b> 12 elements in 9 groups (2 aspherical lens elements) 76°-28° 50′ Graduated in millimeters (18, 24, 35, 45, 55) Output to camera
Operating temperature         Dimensions (W × H × D)         Veight         the symbols on this production of the symbols on this product of the symbols on this product of the symbols on the symbols on the symbols on this product of the symbols on the symbols on the symbol of the symbols on the symbol of the symbols on the symbol of th	temperature of 25 °C (77 °F) when no charge remains 0 °C-40 °C (+32 °F-104 °F) Approx. 70 × 26 × 97 mm (2.8 × 1.0 × 3.8 in.), excluding plug adapter Approx. 96 g (3.4 oz), excluding plug adapter oroduct represent the following: Il equipment (The construction of the product is double- <b>eable Li-ion Battery</b> Rechargeable lithium-ion battery 7.2 V/1230 mAh 0°C-40 °C (+32 °F-104 °F) Approx. 38 × 53 × 14 mm (1.5 × 2.1 × 0.6 in.) Approx. 49 g (1.7 oz), excluding terminal cover batteries in accord with local regulations, being sure to inals with tape. e or number of shots that can be recorded with fully- varies with the condition of the battery, temperature, en shots, and the length of time menus are displayed. EN-EL14a (1230 mAh) batteries are given below. <b>Frame release mode (CIPA standard)</b> : Approximately ately 70 minutes at 1080/60p <b>8-55mm f/3.5-5.6 VR</b> Type G AF-P DX lens with built-in CPU and F mount 18-55 mm f/3.5-5.6 12 elements in 9 groups (2 aspherical lens elements) 76°-28° 50′ Graduated in millimeters (18, 24, 35, 45, 55) Output to camera Manual zoom using independent zoom ring
<ul> <li>→AC,DC, □Class insulated.)</li> <li>■ EN-EL14a Recharg</li> <li>Type</li> <li>Tated capacity</li> <li>Operating temperature</li> <li>Dimensions (W × H × D)</li> <li>Weight</li> <li>Tecycle rechargeable</li> <li>rst insulate the term</li> <li>■ Battery Life</li> <li>The movie footage</li> <li>charged batteries the interval betwee</li> <li>Sample figures for</li> <li>• Photographs, single</li> <li>970 shots</li> <li>• Movies: Approxim</li> </ul>	temperature of 25 °C (77 °F) when no charge remains 0 °C-40 °C (+32 °F-104 °F) Approx. 70 × 26 × 97 mm (2.8 × 1.0 × 3.8 in.), excluding plug adapter Approx. 96 g (3.4 oz), excluding plug adapter oroduct represent the following: Il equipment (The construction of the product is double- <b>eable Li-ion Battery</b> Rechargeable lithium-ion battery 7.2 V/1230 mAh 0°C-40 °C (+32 °F-104 °F) Approx. 38 × 53 × 14 mm (1.5 × 2.1 × 0.6 in.) Approx. 49 g (1.7 oz), excluding terminal cover batteries in accord with local regulations, being sure to inals with tape. e or number of shots that can be recorded with fully- varies with the condition of the battery, temperature, en shots, and the length of time menus are displayed. EN-EL14a (1230 mAh) batteries are given below. <b>Frame release mode (CIPA standard)</b> : Approximately ately 70 minutes at 1080/60p <b>8-55mm f/3.5-5.6</b> 12 elements in 9 groups (2 aspherical lens elements) 76°-28° 50′ Graduated in millimeters (18, 24, 35, 45, 55) Output to camera

Minimum focus distance 0.25 m (0.9 ft) from focal plane at all zoom positions

Fully automatic

Diaphragm blades

7 (rounded diaphragm opening)

rture range	• 18 mm focal length: f/3.5–22
	• 55 mm focal length: f/5.6-38
	The minimum aperture displayed may vary depending
	on the size of the exposure increment selected with the camera.
ering	Full aperture
r-attachment size	55 mm (P = 0.75 mm)
ensions	Approx. 64.5 mm maximum diameter × 62.5 mm (distance
h+	from camera lens mount flange when lens is retracted)
ht	Approx. 205 g (7.3 oz)
F-P DX NIKKOR 70	–300mm f/4.5–6.3G ED VR and AF-P DX NIKKOR 70–300mm
/4.5–6.3G ED	
	Type G AF-P DX lens with built-in CPU and F mount
length	70–300 mm
num aperture construction	f/4.5-6.3 14 elements in 10 groups (including 1 ED lens element)
of view	22° 50′-5° 20′
length scale	Graduated in millimeters (70, 100, 135, 200, 300)
ice information	Output to camera
	Manual zoom using independent zoom ring
ng	Autofocus controlled by stepping motor; separate focus
1	ring for manual focus
ion reduction (AF- IKKOR 70–300mm	Lens shift using voice coil motors (VCMs)
6.3G ED VR only)	
um focus distance	1.1 m (3.7 ft) from focal plane at all zoom positions
ragm blades	7 (rounded diaphragm opening)
ragm	Fully automatic
ire range	• 70 mm focal length: f/4.5–22
	• 300 mm focal length: f/6.3–32 The minimum aperture displayed may vary depending
	on the size of the exposure increment selected with the
	camera.
Ig	Full aperture
ttachment size	58 mm (P = 0.75 mm)
sions	Approx. 72 mm maximum diameter × 125 mm (distance from camera lens mount flange)
t	AF-P DX NIKKOR 70–300mm f/4.5–6.3G ED VR: Approx. 415 g
i.	(14.7 oz)
	• AF-P DX NIKKOR 70–300mm f/4.5–6.3G ED: Approx. 400 g
	(14.2 oz)
-S DX NIKKOR 18	–140mm f/3.5–5.6G ED VR
	Type G AF-S DX lens with built-in CPU and F mount
ength	18–140 mm
um aperture	f/3.5–5.6
onstruction	17 elements in 12 groups (including 1 ED lens element,
	1 aspherical lens element)
of view	76°-11° 30′
ength scale	Graduated in millimeters (18, 24, 35, 50, 70, 140)
e information	Output to camera Manual zoom using independent zoom ring
Iq	Nikon Internal Focusing (IF) System with autofocus
	controlled by Silent Wave Motor and separate focus ring
	for manual focus
ion reduction	Lens shift using voice coil motors (VCMs)
um focus distance	0.45 m (1.48 ft) from focal plane at all zoom positions
um focus distance agm blades	0.45 m (1.48 ft) from focal plane at all zoom positions 7 (rounded diaphragm opening)
um focus distance agm blades agm	0.45 m (1.48 ft) from focal plane at all zoom positions 7 (rounded diaphragm opening) Fully automatic
um focus distance agm blades agm	0.45 m (1.48 ft) from focal plane at all zoom positions 7 (rounded diaphragm opening) Fully automatic • 18 mm focal length: f/3.5–22
um focus distance agm blades agm	0.45 m (1.48 ft) from focal plane at all zoom positions 7 (rounded diaphragm opening) Fully automatic • 18 mm focal length: f/3.5–22 • 140 mm focal length: f/5.6–38
ım focus distance agm blades agm	0.45 m (1.48 ft) from focal plane at all zoom positions 7 (rounded diaphragm opening) Fully automatic • 18 mm focal length: f/3.5–22
m focus distance Igm blades Igm	0.45 m (1.48 ft) from focal plane at all zoom positions 7 (rounded diaphragm opening) Fully automatic • 18 mm focal length: f/3.5–22 • 140 mm focal length: f/5.6–38 The minimum aperture displayed may vary depending
m focus distance Igm blades Igm re range	0.45 m (1.48 ft) from focal plane at all zoom positions 7 (rounded diaphragm opening) Fully automatic • 18 mm focal length: f/3.5–22 • 140 mm focal length: f/5.6–38 The minimum aperture displayed may vary depending on the size of the exposure increment selected with the camera. Full aperture
m focus distance agm blades agm re range ag ug ttachment size	0.45 m (1.48 ft) from focal plane at all zoom positions 7 (rounded diaphragm opening) Fully automatic • 18 mm focal length: f/3.5–22 • 140 mm focal length: f/5.6–38 The minimum aperture displayed may vary depending on the size of the exposure increment selected with the camera. Full aperture 67 mm (P = 0.75 mm)
im focus distance agm blades agm re range 1g ttachment size	0.45 m (1.48 ft) from focal plane at all zoom positions 7 (rounded diaphragm opening) Fully automatic • 18 mm focal length: f/3.5–22 • 140 mm focal length: f/5.6–38 The minimum aperture displayed may vary depending on the size of the exposure increment selected with the camera. Full aperture 67 mm (P = 0.75 mm) Approx. 78 mm maximum diameter × 97 mm (distance
um focus distance agm blades agm re range ng ng tttachment size sions	0.45 m (1.48 ft) from focal plane at all zoom positions 7 (rounded diaphragm opening) Fully automatic • 18 mm focal length: f/3.5–22 • 140 mm focal length: f/5.6–38 The minimum aperture displayed may vary depending on the size of the exposure increment selected with the camera. Full aperture 67 mm (P = 0.75 mm) Approx. 78 mm maximum diameter × 97 mm (distance from camera lens mount flange)
um focus distance agm blades agm re range ng ng tttachment size sions	0.45 m (1.48 ft) from focal plane at all zoom positions 7 (rounded diaphragm opening) Fully automatic • 18 mm focal length: f/3.5–22 • 140 mm focal length: f/5.6–38 The minimum aperture displayed may vary depending on the size of the exposure increment selected with the camera. Full aperture 67 mm (P = 0.75 mm) Approx. 78 mm maximum diameter × 97 mm (distance
um focus distance ragm blades ragm ure range ing attachment size isions t	0.45 m (1.48 ft) from focal plane at all zoom positions 7 (rounded diaphragm opening) Fully automatic • 18 mm focal length: f/3.5–22 • 140 mm focal length: f/5.6–38 The minimum aperture displayed may vary depending on the size of the exposure increment selected with the camera. Full aperture 67 mm (P = 0.75 mm) Approx. 78 mm maximum diameter × 97 mm (distance from camera lens mount flange) Approx. 490 g (17.3 oz)
um focus distance ragm blades ragm ure range ing attachment size isions it less otherwise s	0.45 m (1.48 ft) from focal plane at all zoom positions 7 (rounded diaphragm opening) Fully automatic • 18 mm focal length: f/3.5–22 • 140 mm focal length: f/5.6–38 The minimum aperture displayed may vary depending on the size of the exposure increment selected with the camera. Full aperture 67 mm (P = 0.75 mm) Approx. 78 mm maximum diameter × 97 mm (distance from camera lens mount flange) Approx. 490 g (17.3 oz)
mera and Imagi	0.45 m (1.48 ft) from focal plane at all zoom positions 7 (rounded diaphragm opening) Fully automatic • 18 mm focal length: f/3.5–22 • 140 mm focal length: f/5.6–38 The minimum aperture displayed may vary depending on the size of the exposure increment selected with the camera. Full aperture 67 mm (P = 0.75 mm) Approx. 78 mm maximum diameter × 97 mm (distance from camera lens mount flange) Approx. 490 g (17.3 oz)
um focus distance ragm blades ragm are range ing attachment size sions t less otherwise s mera and Imagii figures are for a e sample image	0.45 m (1.48 ft) from focal plane at all zoom positions 7 (rounded diaphragm opening) Fully automatic • 18 mm focal length: f/3.5–22 • 140 mm focal length: f/5.6–38 The minimum aperture displayed may vary depending on the size of the exposure increment selected with the camera. Full aperture 67 mm (P = 0.75 mm) Approx. 78 mm maximum diameter × 97 mm (distance from camera lens mount flange) Approx. 490 g (17.3 oz) tated, all measurements are performed in conformity with ng Products Association (CIPA) standards or guidelines. camera with a fully-charged battery. s displayed on the camera and the images and
um focus distance agm blades agm re range ng httachment size sions ess otherwise s mera and Imagin figures are for a esample image strations in the	0.45 m (1.48 ft) from focal plane at all zoom positions 7 (rounded diaphragm opening) Fully automatic • 18 mm focal length: f/3.5–22 • 140 mm focal length: f/5.6–38 The minimum aperture displayed may vary depending on the size of the exposure increment selected with the camera. Full aperture 67 mm (P = 0.75 mm) Approx. 78 mm maximum diameter × 97 mm (distance from camera lens mount flange) Approx. 490 g (17.3 oz) tated, all measurements are performed in conformity with ng Products Association (CIPA) standards or guidelines. camera with a fully-charged battery. s displayed on the camera and the images and manual are for expository purposes only.
im focus distance agm blades agm re range 19 ttachment size ions ess otherwise s nera and Imagin figures are for a s sample image strations in the on reserves the	0.45 m (1.48 ft) from focal plane at all zoom positions 7 (rounded diaphragm opening) Fully automatic • 18 mm focal length: f/3.5–22 • 140 mm focal length: f/5.6–38 The minimum aperture displayed may vary depending on the size of the exposure increment selected with the camera. Full aperture 67 mm (P = 0.75 mm) Approx. 78 mm maximum diameter × 97 mm (distance from camera lens mount flange) Approx. 490 g (17.3 oz) tated, all measurements are performed in conformity with ng Products Association (CIPA) standards or guidelines. camera with a fully-charged battery. s displayed on the camera and the images and
um focus distance ragm blades ragm irre range ing attachment size sions t less otherwise s mera and Imagin figures are for a e sample image istrations in the con reserves the rdware and soft or notice. Nikon	0.45 m (1.48 ft) from focal plane at all zoom positions 7 (rounded diaphragm opening) Fully automatic • 18 mm focal length: f/3.5–22 • 140 mm focal length: f/5.6–38 The minimum aperture displayed may vary depending on the size of the exposure increment selected with the camera. Full aperture 67 mm (P = 0.75 mm) Approx. 78 mm maximum diameter × 97 mm (distance from camera lens mount flange) Approx. 490 g (17.3 oz) tated, all measurements are performed in conformity with ng Products Association (CIPA) standards or guidelines. camera with a fully-charged battery. s displayed on the camera and the images and manual are for expository purposes only. • right to change the appearance and specifications of the

#### Trademark Information

IOS is a trademark or registered trademark of Cisco Systems, Inc., in the United States and/or other countries and is used under license. Windows is either a registered trademark or a trademark of Microsoft Corporation in the United States and/or other countries. Mac, OS X, Apple®, App Store®, the Apple logos, iPhone®, iPad®, and iPod touch® are trademarks of Apple Inc. registered in the U.S. and/or other countries. Android, Google Play and the Google Play logo are trademarks of Google LLC. The Android robot is reproduced or modified from work created and shared by Google and used according to terms described in the Creative Commons 3.0 Attribution License. PictBridge logo is a trademark. The SD, SDHC, and SDXC logos are trademarks of the SD-3C, LLC. HDMI, the HDMI logo and High-Definition Multimedia Interface are trademarks or registered trademarks of HDMI Licensing LLC.

#### нэті

Wi-Fi and the Wi-Fi logo are trademarks or registered trademarks of the Wi-Fi Alliance. N-Mark is a trademark or registered trademark of NFC Forum, Inc., in the United States and/or other countries.

The Bluetooth® word mark and logos are registered trademarks owned by Bluetooth SIG, Inc. and any use of such marks by Nikon Corporation is under license.

All other trade names mentioned in this manual or the other documentation provided with your Nikon product are trademarks or registered trademarks of their respective holders

Use of the Made for Apple badge means that an accessory has been designed to connect specifically to the Apple products identified in the badge, and has been certified by the developer to meet Apple performance standards. Apple is not responsible for the operation of this device or its compliance with safety and regulatory standards. Please note that the use of this accessory with an Apple product may affect wireless performance.

#### Conformity Marking

he standards with which the camera complies can be viewed using the onformity marking option in the setup menu.

#### FreeType License (FreeType2)

ortions of this software are copyright © 2012 The FreeType Project http://www.freetype.org). All rights reserved.

#### MIT License (HarfBuzz)

ortions of this software are copyright © 2016 The HarfBuzz Project http://www.freedesktop.org/wiki/Software/HarfBuzz). All rights reserved.

#### For Your Safety

prevent damage to property or injury to yourself or to others, read "For Your Safety" its entirety before using this product

eep these safety instructions where all those who use this product will read them

ADANGER: Failure to observe the precautions marked with this icon carries a high sk of death or severe injury.

WARNING: Failure to observe the precautions marked with this icon could result in

leath or severe injury. A CAUTION: Failure to observe the precautions marked with this icon could result in jury or property damage.

### / WARNING

 Do not use while walking or operating a motor vehicle.
 Failure to observe this precaution could result in accidents or other injury. Do not disassemble or modify this product. Do not touch internal parts that

become exposed as the result of a fall or other accident. ailure to observe these precautions could result in electric shock or other injury.

Should you notice any abnormalities such as the product producing smoke heat, or unusual odors, immediately disconnect the battery or power source. Continued operation could result in fire, burns or other injury.

Keep dry. Do not handle with wet hands. Do not handle the plug with wet hands. ailure to observe these precautions could result in fire or electric shoc Do not let your skin remain in prolonged contact with this product while it is on

or plugged in. Failure to observe this precaution could result in low-temperature burns Do not use this product in the presence of flammable dust or gas such as

propane, gasoline or aerosols

Failure to observe this precaution could result in explosion or fire

Do not directly view the sun or other bright light source through the lens or camera. Failure to observe this precaution could result in visual impai

Do not aim the flash or AF-assist illuminator at the operator of a motor vehicle. Failure to observe this precaution could result in accidents. Keep this product out of reach of children.

Failure to observe this precaution could result in injury or product malfunction. In addition, note that small parts constitute a choking hazard. Should a child swallow any part of this product, seek immediate medical attentio

Do not entangle, wrap or twist the straps around your neck

Failure to observe this precaution could result in accident Do not use batteries, chargers, or AC adapters not specifically designated

for use with this product. When using batteries, chargers, and AC adapters designated for use with this product, do not: Damage, modify, forcibly tug or bend the cords or cables, place them under

heavy objects, or expose them to heat or flame. Use travel converters or adapters designed to convert from one voltage to

another or with DC-to-AC inverters. Failure to observe these precautions could result in fire or electric shock.

Do not handle the plug when charging the product or using the AC adapter during thund Failure to observe this precaution could result in electric shock.

Do not handle with bare hands in locations exposed to extremely high or low

Failure to observe this precaution could result in burns, or frostbite

## **AUTION**

Do not leave the lens pointed at the sun or other strong light sources. Light focused by the lens could cause fire or damage to product's internal parts.

Vhen shooting backlit subjects, keep the sun well out of the frame. Sunlight focused into the camera when the sun is close to the frame could cause fire

Turn this product off when its use is prohibited. Disable wireless features when the use of wireless equipment is prohibited.

The radio-frequency emissions produced by this product could interfere with equipment onboard aircraft or in hospitals or other medical facilities

Remove the battery and disconnect the AC adapter if this product will not be used for an extended period.

Failure to observe this precaution could result in fire or product malfunction. Do not touch moving parts of the lens or other moving parts

ailure to observe this precaution could result in injury. Do not fire the flash in contact with or in close proximity to the skin or objects.

ailure to observe this precaution could result in burns or fire Do not leave the product where it will be exposed to extremely high

temperatures, for an extended period such as in an enclosed automobile or in direct sunlight.

Failure to observe this precaution could result in fire or product malfunction

## ANGER (Batteries)

• Do not mishandle batteries. Failure to observe the following precautions could result in the batteries leaking,

erheating, rupturing, or catching fire:

Use only rechargeable batteries approved for use in this product.

Do not expose batteries to flame or excessive heat. Do not disassemble

Do not short-circuit the terminals by touching them to necklaces, hairpins, or other metal objects.

physical shocks. Do not attempt to recharge EN-EL14a rechargeable batteries using chargers not

specifically designated for this purpose Failure to observe this precaution could result in the batteries leaking, overheating,

rupturing, or catching fire. If battery liquid comes into contact with the eyes, rinse with plenty of clean water and seek immediate medical attention

Delaying action could result in eye injuries.

/ WARNING (Batteries)

 Keep batteries out of reach of children. Should a child swallow a battery, seek immediate medical attenti

Do not immerse batteries in water or expose to rain.

Failure to observe this precaution could result in fire or product malfunction Immediately dry the product with a towel or similar object should it become wet. · Discontinue use immediately should you notice any changes in the batteries, such as discoloration or deformation. Cease charging EN-EL14a rechargeable

batteries if they do not charge in the specified period of time. Failure to observe these precautions could result in the batteries leaking,

overheating, rupturing, or catching fire.

• Prior to disposal, insulate battery terminals with tape. Overheating, rupture, or fire may result should metal objects come into contact with the terminals. Recycle or dispose of batteries in accord with local regulations. If battery liquid comes into contact with a person's skin or clothing, immediately

rinse the affected area with plenty of clean water Failure to observe this precaution could result in skin irritation Notices

 No part of the manuals included with this product may be reproduced, transmitted transcribed, stored in a retrieval system, or translated into any language in any form, by any means, without Nikon's prior written permission

**Use Only Nikon Brand Accessories** 

Before Taking Important Pictures

on-line at the following sites:

product outside the country of purchase.

authority to operate the equipment

FCC Radio Frequency Interference Statement

FCC WARNING

Notice for Customers in the U.S.A. and Canada

For users in the U.S.A.: http://www.nikonusa.com/

URL for contact information: http://imaging.nikon.com/

Life-Long Learning

Only Nikon brand accessories certified by Nikon specifically for use with

your Nikon digital camera are engineered and proven to operate within

ts operational and safety requirements. The use of NON-NIKON ACCESSORIES

Before taking pictures on important occasions (such as at weddings

or before taking the camera on a trip), take a test shot to ensure that

the camera is functioning normally. Nikon will not be held liable for

As part of Nikon's "Life-Long Learning" commitment to ongoing product

support and education, continually-updated information is available

• For users in Europe and Africa: http://www.europe-nikon.com/support/

For users in Asia, Oceania, and the Middle East: http://www.nikon-asia.com/

Visit these sites to keep up-to-date with the latest product information,

tips, answers to frequently-asked questions (FAQs), and general advice

on digital imaging and photography. Additional information may be

available from the Nikon representative in your area. See the following

Bluetooth and Wi-Fi (Wireless LAN)

This product is controlled by the United States Export Administration Regulations

(EAR). The permission of the United States government is not required for export to countries other than the following, which as of this writing are subject to embargo or

special controls: Cuba, Iran, North Korea, Sudan, and Syria (list subject to change).

The use of wireless devices may be prohibited in some countries or regions. Contact

a Nikon-authorized service representative before using the wireless features of this

This device complies with Part 15 of FCC Rules and Industry Canada licence-exempt

RSS standard(s). Operation is subject to the following two conditions: (1) this device

The FCC requires the user to be notified that any changes or modifications made to this device that are not expressly approved by Nikon Corporation may void the user's

Note: This equipment has been tested and found to comply with the limits for a

to provide reasonable protection against harmful interference in a residential

installation. This equipment generates, uses and can radiate radio frequency

Class B digital device, pursuant to part 15 of the FCC Rules. These limits are designed

nergy and, if not installed and used in accordance with the instructions, may cause

harmful interference to radio communications. However, there is no guarantee that

interference will not occur in a particular installation. If this equipment does cause

harmful interference to radio or television reception, which can be determined

interference by one or more of the following measures:

Increase the separation between the equipment and receiver.

Consult the dealer or an experienced radio/TV technician for help.

Nikon Inc., 1300 Walt Whitman Road, Melville, New York 11747-3064, U.S.A

The available scientific evidence does not show that any health problems are

associated with using low power wireless devices. There is no proof, however, that

low levels of radio frequency energy (RF) in the microwave range while being used. Whereas high levels of RF can produce health effects (by heating tissue), exposure

health effects. Many studies of low-level RF exposures have not found any biological

effects. Some studies have suggested that some biological effects might occur, but

such findings have not been confirmed by additional research. The D5600, which is

equipped with a LBEE5UW1FS (FCC ID:VPYLB1FS / IC ID:772C-LB1FS) Wireless LAN

Module, has been tested and found to comply with FCC/IC radiation exposure limits

set forth for an uncontrolled environment and meets the FCC radio frequency (RF)

This device complies with radio-frequency regulations. The content of certification

Although one of the benefits of this product is that it allows others to freely connect

for the wireless exchange of data anywhere within its range, the following may occur

Data theft: Malicious third-parties may intercept wireless transmissions to steal user

Unauthorized access: Unauthorized users may gain access to the network and alter

networks, specialized attacks may allow unauthorized access even when security is

data or perform other malicious actions. Note that due to the design of wireless

Unsecured networks: Connecting to open networks may result in unauthorized

Hereby, Nikon Corporation declares that the radio equipment type

The full text of the EU declaration of conformity is available at the

D5600 is in compliance with Directive 2014/53/EU.

http://imaging.nikon.com/support/pdf/DoC\_D5600.pdf

labels not affixed to the device is given below.

Notice for Customers in the United Arab Emirates

IDs, passwords, and other personal information.

Exposure Guidelines in Supplement C to OET65 and RSS-102 of the IC radio frequency (RF) Exposure rules. Please refer to the SAR test report that was uploaded to FCC

of low-level RF that does not produce heating effects causes no known adverse

these low power wireless devices are absolutely safe. Low power wireless devices emit

Reorient or relocate the receiving antenna.

receiver is connecte

antenna or transmitte

Tel.: 631-547-4200

FCC/IC RF Exposure Statement

Notices for Customers in Europe

Notice for Customers in Singapore

Notice for Customers in Jordan

Notice for Customers in Oman

following internet address:

Trade Name: **Nikon** Model: D5600

Complies with

DA103423

IMDA Standard

FRC/SS/2016/432

OMAN-TRA

R/3557/16

D090024

**REGISTERED No:** 

ER45171/16

**DEALER No:** 

DA39487/15

if security is not enabled:

access. Use secure networks only.

Security

enabled

**Co-location** 

by turning the equipment off and on, the user is encouraged to try to correct the

Connect the equipment into an outlet on a circuit different from that to which the

This transmitter must not be co-located or operated in conjunction with any other

may not cause interference, and (2) this device must accept any interference,

including interference that may cause undesired operation of the device.

damages or lost profits that may result from product malfunction.

could damage your camera and may void your  ${\sf N}$ ikon warranty.

 Nikon reserves the right to change the appearance and specifications of the hardware and software described in these manuals at any time and without prior notice. Nikon will not be held liable for any damages resulting from the use of this product. While every effort has been made to ensure that the information in these manuals is accurate and complete, we would appreciate it were you to bring any errors or omissions to the attention of the Nikon representative in your area (address provided separately).

#### Notice for Customers in Canada CAN ICES-3 B / NMB-3 B

#### Notices for Customers in Europe

CAUTION: RISK OF EXPLOSION IF BATTERY IS REPLACED BY AN INCORRECT TYPE. DISPOSE OF USED BATTERIES ACCORDING TO THE INSTRUCTIONS.

This symbol indicates that electrical and electronic equipment is to be

collected separately.

- The following apply only to users in European countries
- This product is designated for separate collection at an appropriate collection point. Do not dispose of as household waste. Separate collection and recycling helps conserve natural resources and
- prevent negative consequences for human health and the environment that might result from incorrect disposal.
- For more information, contact the retailer or the local authorities in

charge of waste management This symbol on the battery indicates that the battery is to be collected

separately.

The following apply only to users in European countries

#### All batteries, whether marked with this symbol or not, are designated for separate collection at an appropriate collection point. Do not dispose of as household waste.

· For more information, contact the retailer or the local authorities in

#### charge of waste managen Notices for Customers in the U.S.A.

The Battery Charge IMPORTANT SAFETY INSTRUCTIONS—SAVE THESE INSTRUCTIONS DANGER—TO REDUCE THE RISK OF FIRE OR ELECTRIC SHOCK, CAREFULLY

#### FOLLOW THESE INSTRUCTIONS For connection to a supply not in the U.S.A., use an attachment plug adapter of the proper configuration for the power outlet if needed. This power unit is

tended to be correctly oriented in a vertical or floor mount position. Federal Communications Commission (FCC) Radio Frequency Interference Statement



This equipment has been tested and found to comply with the limits for a Class B digital device, pursuant to Part 15 of the FCC rules. These limits are designed to provide reasonable protection against harmful interference in a residential installation. This equipment generates, uses, and can radiate radio frequency energy and, if not installed and used in accordance with the instructions, may cause harmful interference to radio communications. However, there is no guarantee that interference will not occur in a particular installation. f this equipment does cause harmful interference to radio or television reception, which can be determined by turning the equipment off and on, the user is encouraged to try to correct the interference by one or more of the following measures:

Reorient or relocate the receiving antenna.

 Increase the separation between the equipment and receiver • Connect the equipment into an outlet on a circuit different from that to which the receiver is connected

· Consult the dealer or an experienced radio/television technician for help.

#### CAUTIONS Modificatio

The FCC requires the user to be notified that any changes or modifications made to this device that are not expressly approved by Nikon Corporation may void the user's authority to operate the equipment

Interface Cables

Use the interface cables sold or provided by Nikon for your equipment. Using other interface cables may exceed the limits of Class B Part 15 of the FCC rules Nikon Inc., 1300 Walt Whitman Road, Melville, New York 11747-3064, U.S.A. Tel.: 631-547-4200

#### Notice Concerning Prohibition of Copying or Reproduction

Note that simply being in possession of material that has been digitally copied or reproduced by means of a scanner, digital camera, or other device may be punishable by law Items prohibited by law from being copied or reproduced

Do not copy or reproduce paper money, coins, securities, government bonds, or local government bonds, even if such copies or reproductions are stamped "Sample." The copying or reproduction of paper money, coins, or securities which are circulated in a foreign country is prohibited.

Unless the prior permission of the government has been obtained, the copying or reproduction of unused postage stamps or post cards issued by the government is prohibited.

The copying or reproduction of stamps issued by the government and of certified documents stipulated by law is prohibited

by private companies (shares, bills, checks, gift certificates, etc.), commuter passes, or coupon tickets, except when a minimum of necessary copies are to be provided

for business use by a company. Also, do not copy or reproduce passports issued by the government, licenses issued by public agencies and private groups, ID cards,

Under copyright law, photographs or recordings of copyrighted works made

in the case of photographs or recordings of exhibits or live performances.

devices does not completely erase the original image data. Deleted files can

with the camera can not be used without the permission of the copyright holder.

Exceptions apply to personal use, but note that even personal use may be restricted

sometimes be recovered from discarded storage devices using commercially available

software, potentially resulting in the malicious use of personal image data. Ensuring

Before discarding a data storage device or transferring ownership to another person, erase

all data using commercial deletion software, or format the device and then completely refill

sure to also replace any pictures selected for preset manual. Before discarding the camera or

transferring ownership to another person, you should also use the Wi-Fi > Reset connection settings option in the camera setup menu to delete any personal network information. Care

it with images containing no private information (for example, pictures of empty sky). Be

should be taken to avoid injury when physically destroying data storage devices.

This product is licensed under the AVC patent portfolio license for the personal and non-

OMMERCIAL USE OF A CONSUMER TO (I) ENCODE VIDEO IN COMPLIANCE WITH THE AVC STANDARD ("AVC

VIDEO") AND/OR (II) DECODE AVC VIDEO THAT WAS ENCODED BY A CONSUMER ENGAGED IN A PERSONAL AND

NON-COMMERCIAL ACTIVITY AND/OR WAS OBTAINED FROM A VIDEO PROVIDER LICENSED TO PROVIDE AVC VIDEO.

No license is granted or shall be implied for any other use. Additional information may be obtained

Nikon cameras are designed to the highest standards and include complex electronic

circuitry. Only Nikon brand electronic accessories (including chargers, batteries, AC

adapters, and flash accessories) certified by Nikon specifically for use with this Nikon

For more information about Nikon brand accessories, contact a local authorized Nikon dealer.

digital camera are engineered and proven to operate within the operational and

ory cards or other data storag

Cautions on certain copies and reproductions The government has issued cautions on copies or reproductions of securities issued

and tickets, such as passes and meal coupons

Please note that deleting images or formatting mer

the privacy of such data is the user's responsibility.

FROM MPEG LA, L.L.C. SEE http://www.mpegla.com

Use Only Nikon Brand Electronic Accessories

safety requirements of this electronic circuitry.

The use of non-Nikon electronic accessories could damage the

camera and may void your Nikon warranty. The use of third-party

rechargeable Li-ion batteries not bearing the Nikon holographic

seal shown at right could interfere with normal operation of the

camera or result in the batteries overheating, igniting, rupturing, or leaking.

Comply with copyright notices

**Disposing of Data Storage Devices** 

AVC Patent Portfolio License